LEGEND:

✓ ISOLATION VALVE

M BYPASS VALVE

PRESSURE GAUGE & SAMPLE POINT

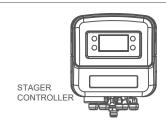
OPEN DRAIN

VACUUM BREAKER \*

RAW WATER LINES

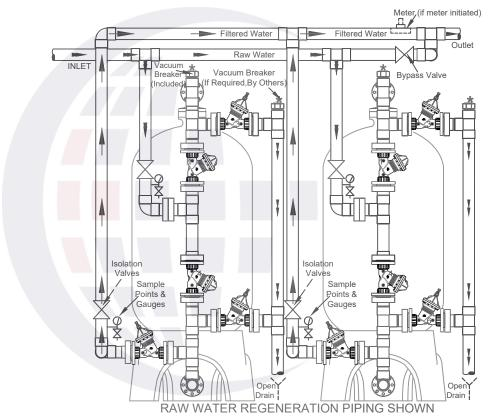
FILTERED WATER LINES

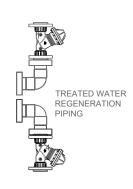
WATER TO OPEN DRAIN



	DBF Series Duplex Model	Max Service	Max Flow To Drain	Pipe Size		Media	Mineral Tank		Installation			Shipping Weight	Operating Weight
		Flow Rate		Service	Drain	Per Tank	Diameter	Height	Height	Depth	Width		
		USGPM	USGPM	in	in	CF	in	in	in	in	in	lbs	lbs
		I/s	I/s	mm	mm	(m³)	mm	mm	mm	mm	mm	kg	kg
	DBF 30-2"	50	50	2"	2"	12.5	30	72	104	45	72	2,800	6,000
		3.2	3.15	50	50	0.35	762	1,829	2,642	1,143	1,829	1,270	2,722
	DBF 36-2"	70	70	2"	2"	17.6	36	72	105	51	84	3,800	7,800
		4.4	4.41	50	50	0.50	914	1,829	2,667	1,295	2,134	1,724	3,539
	DBF 42-3"	96	95	3"	3"	24.0	42	72	113	65	96	5,000	11,800
		6.0	6.0	75	75	0.68	1,067	1,829	2,870	1,651	2,438	2,269	5,354
	DBF 48-3"	126	125	3"	3"	31.0	48	72	115	71	108	6,200	14,800
		7.9	7.9	75	75	0.88	1,219	1,829	2,921	1,803	2,743	2,813	6,715
	DBF 63-4"	216	215	3"	4"	54.0	63	86	118	86	138	11,600	23,000
		13.6	13.5	75	100	1.53	1,600	2,184	2,997	2,184	3,505	5,263	10,436

Service flow rate based on 5 usgpm/ft<sup>2</sup> Hydrocharger (air induction) system if required sold seperately.





-MAXIMUM RECOMMENDED SYSTEM PRESSURE IS 100 PSIG (690 kPa). -MAXIMUM RECOMMENDED SYSTEM TEMPERATURE IS 90° F (32°C). -TANKS, AND MEDIA ARE NSF APPROVED. TRIPOD TANKS TO BE SECURELY ATTACHED TO THE FLOOR.

-ALL PIPING, FITTINGS, INTERCONNECTING PIPING, ISOLATION & SAMPLE VALVES AND GAUGES SHOWN BY BROKEN LINES ARE BY OTHERS -SUPPLIED MANIFOLD IS SCH 80 PVC AND IS SUPPLIED WITH ONE VACUUM BREAKER. RECOMMENDED AIR RELEASE VALVE IS BY OTHERS. SYSTEM CAN BE PIPED AS RAW WATER OR TREATED WATER REGENERATION.

-ALL PIPING MUST BE PROPERLY SUPPORTED AND BRACE TO HANDLE THE THRUST OF THE CHANGE OF WATER FLOW (BY OTHERS)

-GLASS FIBER REINFORCED THERMOPLASTIC DIAPHRAGM VALVES ARE SEQUENCED BY AN ELECTRONIC MULTIPORT STAGER. ELECTRICAL POWER REQUIRED - 120 VOLT, 1 PHASE, 60 Hz. MULTI-TANK SYSTEMS ARE SERIES REGENERATION

-SYSTEM MUST BE INSTALLED TO COMPLY WITH ALL FEDERAL, STATE, PROVINCIAL AND LOCAL CODES

-FLOOR DRAINS MUST BE SIZED TO CARRY THE MAXIMUM LISTED FLOW TO DRAIN. -REFER TO THE INSTALLATION AND OPERATION MANUAL FOR FURTHER DETAILS. -MEDIA BED CONSISTS OF NSF APPROVED BIRM MEDIA ON A GRADED

-IF OPTIONAL AIR DRAW SYSTEM USED THE SYSTEM MUST BE DESIGNED SO THE HYDROCHARGER BANK DRAWS AIR CONTINUOUSLY.

## **DBF SERIES BIRM DUPLEX FILTER SYSTEM**

THIS DOCUMENT CONTAINS INFORMATION WHICH IS PROPRIETARY TO CANATURE WATERGROUP. THE REPRODUCTION, TRANSFER, OR OTHER EXPLOITATION OF ANY INFORMATION CONTAINED HEREIN IS NOT PERMITTED WITHOUT PRIOR WRITTEN APPROVAL OF CANATURE WATERGROUP. THE MANUFACTURER RESERVES THE RIGHT TO MAKE PRODUCT REVISIONS, WHICH MAY DEVIATE FROM THE SPECIFICATIONS AND DESCRIPTIONS STATED HEREIN WITHOUT OBLIGATION TO CHANGE PREVIOUSLY MANUFACTURED PRODUCTS OR TO NOTE THE CHANGE.

